25mm (1") photomultiplier L25D19 series data sheet



1 description

The L25D19 is a 25 mm (1") diameter, end window photomultiplier with a blue-green sensitive bialkali photocathode and 8 linear focused type dynodes.

2 applications

· scintillation counting

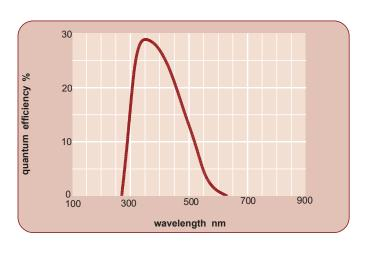
3 features

- fast time response
- · good pulse height resolution

4 window characteristics

	L25D19 hard glass
spectral range*(nm) refractive index (n)	290-630 1.49
K (ppm) Th (ppb) U (ppb)	(tbd)

5 typical spectral response curves

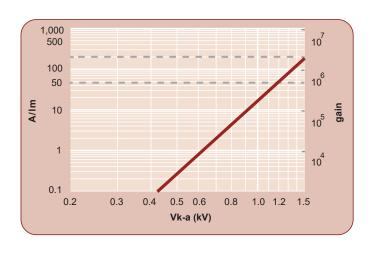


6 characteristics

	unit	min	typ	max
photocathode: bialkali				
active diameter	mm %	22	- 28	
quantum efficiency at peak	μA/lm		28 80	
luminous sensitivity	μ A/IIII		11.5	
with CB filter		9	2	
with CR filter				
dynodes: 8 LF				
anode sensitivity:	A/lm		50	
nominal anode sensitivity max. rated anode sensitivity	A/Im		200	
overall V for nominal A/lm	V		1200	
overall V for max, rated A/Im	V		1500	
gain at nominal A/lm	x10 ⁶		0.6	
dark current at 20°C:	λ.•			
dc at nominal A/lm	nA		0.5	5
dc at max. rated A/lm	nA		2	
dark count rate	s ¹		-	
pulsed linearity(-5% deviation)	mA		10	
pulse height resolution:				
single electon peak to valley	ratio		3.0	
²² Na with 1" x 1" LSO air gap	%		11	
timing: at 1300 V			-	
multi electron rise time ⁽³⁾	ns		0.8	
single electron jitter (fwhm)	ps		290	
transit time	ns		12	
weight:	g		20	
maximum ratings:				
anode current	μ A			100
cathode current	nA			20
gain	x 10 ⁶			2.5
anode sensitivity	A/lm	00		200
temperature	°C	-30		50
V (k-a) ⁽¹⁾	V			1500
V (k-d1)	V			450 200
V (d-d) ⁽²⁾	V			200

⁽¹⁾ subject to not exceeding max.rated sensitivity (2) subject to not exceeding max. rated V(k-a)

7 typical voltage gain characteristics



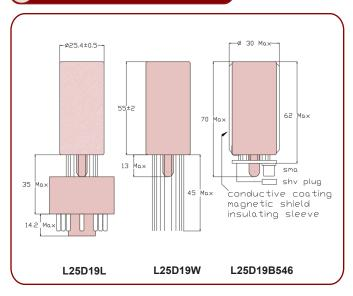
⁽³⁾ for L25D19B546 only

8 voltage divider distribution

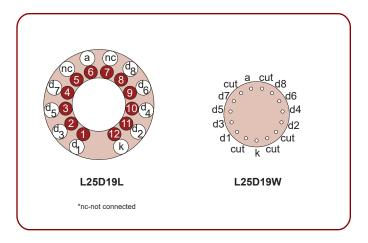


Characteristics contained in this data sheet refer to standard divider for an L25D19L, unless otherwise noted

9 external dimensions mm



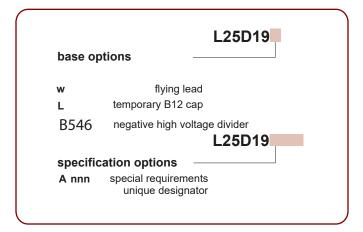
10base configuration (viewed from below)

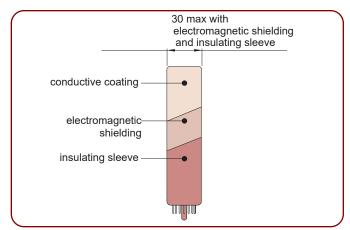


The L25D19 can be supplied with a custom designed voltage divider installed.

11 ordering information

Product with special test requirements, integral voltage divider network or with one or more of the shielding options below will be assigned a suffix with the letter A followed by a unique 3 digit number to designate the requirement.





voltage dividers

L25D19B546 is an L25D19W equipped with a negative HV voltage divider with an anode sma connector and an 24 inches long RG174 HV cable with an SHV plug

ADIT Electron Tubes 300 Crane Street Sweetwater, Texas 79556 U.S.A. Uxbridge UB8 2YF tel:(325)235-1418

toll free:(800)399-4557 fax:(325)235-2872 email:sales@electrontubes.com email:sales@et-enterprises.com website:www.electrontubes.com

ET Enterprises Limited 45 Riverside Way United Kingdom tel:+44(0)1895 2000880 fax:+44(0)1895 270273

website:www.et-enterprises.com

choose accessories for this pmt on our website

ISO 9001:2008 Registered **BSI Certificate 537654**

Developmental devices are intended for evaluation and no obligation is assumed for future manufacture. While every effort is made to ensure accuracy of published information the company cannot be held responsible for errors or consequences arising therefrom.



© ADIT Electron Tubes 2013 DS_L25D19 Issue 5 (09.24.20)